

ELECTRIC HALF SIZE CONVECTION OVENS



Model COC-E1
Shown with left hand hinge & right side controls

Standard Features

Half-size electric, forced air, single and double stack convection type oven. Standard specifications include 9.5 KW per cavity and a patented two speed fan-within-a-fan enhanced air flow system powered by an energy efficient 1/4 HP two-speed fan motor

Door interlock switch automatically turns the fan and heating elements off when the door is open. A manual rotary switch will turn the fan on when the door is open for quick cool-down. The 60-minute time has a continuous ring with manual shut-off. An indicator light glows when the heating elements are on.

The oven interior measures 23" wide (584mm) by 20" high (508mm) by 15 5/8" deep (397mm). The cooking chamber is porcelain enamel over heavy gauge steel with removable 11-position rack guides with 1 5/8" spacing (41mm) and 5 heavy-duty adjustable chrome-plated racks.

The oven exterior measures 31" wide (787mm) by 27 ½" deep (699mm) by 25" (635mm). Front, top, sides and trim are constructed with stainless steel.

A single fully insulated stainless steel door with thermal pane window opens a full 180° and features a unique 23" opening wide mouth design for easy viewing and sideways loading of ½ - size sheet pans.

Ovens may be ordered with left hand hinge and right side controls or right hand hinge and left hand controls.

Models

□ COC-E1

□ COC-E2

Design Features

- Energy efficient 9.5 KW per oven direct forced air heat system
- 208V or 220V-240V, 60hz or 50hz 1 or 3 phase
- Electronic temperature control
- Double-pane thermal glass door windows
- · Interior oven light
- 60-minute continuous ring timer with manual shutoff
- 150°F (65°C) to 550°F (288°C) temperature range
- 1/4 HP air-cooled two-speed fan motor
- · Cool down fan mode
- Elements-on and temperature-ready indicator lights
- · Porcelain enamel oven interior
- 11-Position removable rack guide with 1 5/8" spacing
- 5 Heavy-duty, positive-stop, chrome-plated wire racks
- · Stainless steel front, top and sides
- Stainless steel, fully insulated hinged door
- Front mounted control panel for easy service access
- 1/8" Welded angel iron frame construction
- Heavy-duty industrial grade insulation in top, sides, back and doors
- Limited 1-year parts, labor and door warranty

Options & Accessories

- Stainless steel stand with or without casters
- Additional oven racks
- International voltages, 50hz
- Solid door
- · Stacking kit
- Left hand hinge, Right hand controls
- Right hand hinge, Left hand controls

Certifications

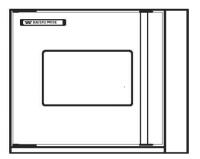




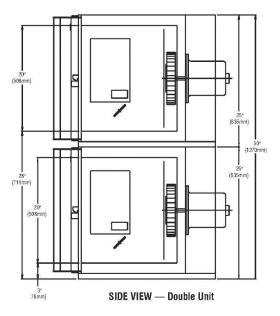


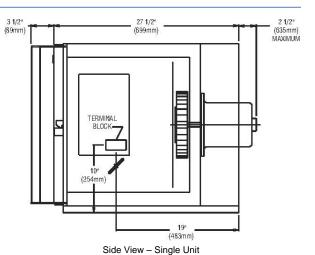


ELECTRIC HALF SIZE CONVECTION OVENS



Front View





15 5/8*
(S84mm)
BAKE CHAMBER
TOP VIEW

ALL DIMENSIONS NOMINAL

SHIPPING INFORMATION										
	SHIPPI	NG	CARTON DIMENSIONS						Crate size	
	WEIGH	-IT								
Model	Lbs	Kilos	Width		Depth		Height		Cubic	Cubic
			In	mm	In	mm	In	mm	Feet	Meter
COC-E1	300	136	35.5	902	34.5	877	29	737	20.6	.6
COC-E2	Shippe	Shipped in two cartons as per above specifications								

MINIMUM CLEARANCES								
	Vent H	ood	Direct Venting					
	Inches	mm	Inches	Mm				
Left Side	1	25	NA	NA				
Right Side	1	25	NA	NA				
Rear	1	25	NA	NA				

POWER SUPPLY										
Model	Watts	Voltage	Phase	Amps		Fan 50HZ		Fan 60HZ		
				L1	L2	L3	RPM- low	RPM-high	RPM-low	RPM-high
COC-E1	9.5	208	3	29	29	25	825	1425	1140	1725
COC-E1	9.5	220/240	3	27.6	27.6	23.6	825	1425	1140	1725
COC-E1	9.5	208	1	47.3	47.3		825	1425	1140	1725
COC-E1	9.5	220/240	1	44.8	44.8		825	1425	1140	1725

Continuous product improvement is a policy of Bakers Pride Oven Company. Therefore, specifications and design are subject to change with notification.